

http://dx.doi.org/10.18576/ijtfst/060303

# Models of Electric Transport in Bilayer Ni/Cu And in a Trilayer Ni/Pd/Cu Thin Films

M. K. Loudjani<sup>1,\*</sup> and C. Sella<sup>2</sup>.

Received: 2 Jul. 2017, Revised: 13 Aug. 2017, Accepted: 19 Aug. 2017. Published online: 1 Sep. 2017.

**Abstract:** In this work we propose to measure the resistivities of bilayer Ni/Cu and tri-layer Ni/Pd/Cu thin films. We will compare the experimental resistivity of bilayer Ni/Cu or a tri-layerNi/Pd/Cu to the resistivity calculated from the resistivities of the simple layers of copper, nickel and palladium. We show that in the presence of aconstantelectric fieldparallel to the interface of Ni/Cu, electronic transport in bilayer, is equivalent to that of two distinct layers (of Ni and Cu) laid out in two parallel circuits, and that of a tri-layer Ni/Pd/Cu is equivalent to that the electronic transport of three distinct layers (of Ni, Pd and Cu) laid out in three parallel circuits.

Keywords: Resistivity, Bilayer Ni/Cu, Tri-layer Ni/Pd/Cu, Parallel resistance.

## 1 Introduction

Several authors [1, 2, 3] used resistivity measurements to characterize the adhesive character in composites of the type aluminium/steel or aluminium/copper obtained by cold roll welding technique. These authors show that in the system aluminium/steel or aluminium/copper more the rate of rolling is high more the difference between the calculated resistivity and the experimental resistivity is low and more the peel strength is high. All these studies are based on the fact that the resistivity of the interface in the composites studied is negligible. In the case of bilayer Ni/Cu thin film the order of magnitude of interface resistivity was calculated [4] and showed that this resistivity is indeed negligible compared to the resistivities of the layers of copper and nickel. We want in this work to check the validity of these assumptions for bilayer Ni/Cu film and to generalize these assumptions with the case of a tri-ayer Ni/Pd/Cuthin films.

# 2 Preparation of Pure Films of Bilayer Ni/Cuand Tri-LayerNi/Pd/Cu Thin Films

The thin films were prepared by R.F. sputtering from a disk-shaped target of 13 cm in diameter with a target substrate distance of about 4 cm. The base pressure of the

vacuum chamber was 1.3310-4 Pa and sputtering took place in an argon atmosphere at a pressure of 1.33 Pa.Before deposition, the target was subjected to a presputtering. During this presputtering time (15 to 30 mn) the substrate was protected by a shutter. The films are deposited on plates of glass-Corning-1737 thickness equal to1 mmin the shape of a disc of diameter equal to30.5 mm., Fig-1. The deposition rate of copper, nickel and palladiumfilms are respectively 3.54 Å.s-1, 1.94 Å.s-1, and 7.11 Å.s-1. During the preparation of bilayer or trilayerfilms, the second layer is deposited after that the first layers was exposed to air. Tree bilayer Ni/Cu and one trilayer Ni/Pd/Cu thin films were elaborated for this study.



**Fig1.** Samples ofcopper andbilayer Ni/Cu thin films deposited on a glass substrate.

<sup>&</sup>lt;sup>1</sup> Université Paris-Saclay, ICMMO-UMR 8182 (CNRS), SP2M-Bâtiment 410, 91405 Orsay Cedex, France.

<sup>&</sup>lt;sup>2</sup> Institut des Nano-Sciences de Paris, Université de Paris-VI, campus Boucicaut, 140 rue de Lourmel 75015 Paris, France.



#### 3 Thickness Measurements of Thin Films

Thickness measurements are obtained using an interference microscope.

The thicknesses of pure thin films of bilayerNi/Cu and the tri-layerNi/Pd/Cu thin films are reported on Tables-1-2.

Table1. Thicknesses of bilayer Ni/Cu films

Materials	Thickness	Thickness	Thickness
	(nm)	(nm)	(nm)
	bilayer-1	bilayer-2	bilayer-3
Copper	49.5	69	168
Nickel	22.5	72	138

Table 2. Thicknesses of the tri-layer Ni/Pd/Cu film

Materials	Thickness (nm)	
	Tri-layer Ni/Pd/Cu	
Nickel	72.7	
Palladium	95	
Copper	64	

# 4 Measurements of The Electrical Resistivity of A Thin Film By Four Points Probes Technique (Fig.2).

# 4.1 Resistivities Measurement on Pure Thin Films And On Ni/Cu Bilayer Films

In this method one imposes a sweeping of D.C. current (I) via both external probes (Fig-2) and one measures the potential drop between the two internal probes ( $\Delta V$ ), the electric resistance is deduced: R =  $\Delta V/I$ . For measuring the current we used a power source (KEITHLEY-6220) to supply a D.C. current to the two external probes and a nanovolt meter (KEITHLEY-2182A) to measure the voltage drop between the two internal probes.

The four aligned probes being separated by the same distance s = 2.54 mm. The resistivity of film is given by the relation of Smits [5],  $\rho = R^*h^*C(s, d)$ , h being the thin film thickness and d the diameter of the film, C (s, d) the geometrical correction factor.

The resistivities measured on pure thin filmsof nickel, copper and palladium on bilayerNi/Cu thin films and trilayer Ni/Pd/Cu films are reported on Tables-3-4-5-6.

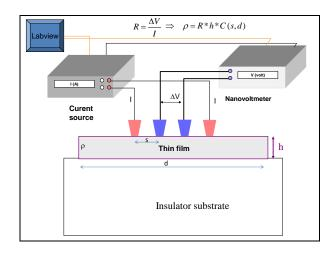


Fig 2. Principle of measurement of the resistivity  $(\rho)$  by the method of the four points probes.

**Table 3.** Resistivities of pure and bilayer-1 Ni/Cu thin films.

Materials	Thicknesses	Resistivities	Resistivity
	films	films	bilayer-1
	(nm)	$(\mu\Omega.cm)$	film
			$(\mu\Omega.cm)$
Copper	49.5	8.7	10.84
Nickel	22.5	60	

**Table 4.** Resistivities of pure andbilayer-2 Ni/Cu thin films.

Materials	Thicknesses	Resistivities	Resistivity
	films	films	bilayer-2
	(nm)	(μΩ.cm)	film
			$(\mu\Omega.cm)$
Copper	69	5	8.26
Nickel	72	23	

**Table 5.** Resistivities of pure andbilayer-3 Ni/Cu thin films

Materials	Thicknesses	Resistivities	Resistivity
	films	films	bilayer-3
	(nm)	(μΩ.cm)	film
			$(\mu\Omega.cm)$



Copper	168	6.3	8.92
Nickel	138	18.8	0.92

Table 6. Resistivities of the tri-layerNi/Pd/Cu thin film.

3.6 1	TD1 : 1		D 1.1.1.
Materials	Thicknesses	Resistivities	Resistivity
	layers	layers	tri-layer film
	(nm)	(μΩ.cm)	(μΩ.cm)
Copper	64	4.78	
Nickel	72.7	23.4	11.65
Palladium	95	30.5	

From the resistivities values pland thicknesses hi, a modeling of electric transport in bilayer Ni/Cu thin film represented by an electric circuit with two parallel electric resistances could be established. Fig-3. The resistivity measured on the surface of bilayerNi/Cu (pBilayer) is connected to the resistivities determined separately on each of the two pure thin films of nickelpNland copperpCuby the expression (8).

This experimental law (expression-8) is compatible with the principle of conservation of the current on the one hand and the assumption of the existence between the internal points probes of a constant electric field parallel with the Ni/Cu interface on the other hand (equations: 2-9):

$$I = I_{Ni} + I_{Cu} \tag{2}$$

$$J.S = J_{Ni}S_{Ni} + I_{Cu}S_{Cu}$$
 (3)

$$\sigma.E.S = \sigma_{Ni}.E_{Ni}S_{Ni} + \sigma_{Cu}.E_{Cu}S_{Cu}$$
 (4)

If: 
$$E = E_{Ni} = E_{Cu}$$
 (5)

$$\sigma = \frac{S_{Ni}}{S} \sigma_{Ni} + \frac{S_{Cu}}{S} \sigma_{Cu}$$
 (6)

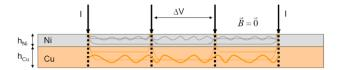
$$\sigma_{Belayered} = \frac{h_{Ni}}{h_{Ni} + h_{Cu}} \sigma_{Ni} + \frac{h_{Cu}}{h_{Ni} + h_{Cu}} \sigma_{Cu}$$
 (7)

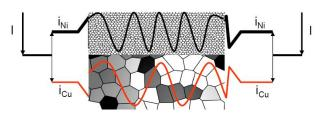
$$\frac{1}{\rho_{_{Belaered}}} = \frac{h_{Ni}}{h_{Ni} + h_{Cu}} \frac{1}{\rho_{Ni}} + \frac{h_{Cu}}{h_{Ni} + h_{Cu}} \frac{1}{\rho_{Cu}}$$
(8)

$$\frac{1}{R_{Belayered}} = \frac{1}{R_{Ni}} + \frac{1}{R_{Cu}} \tag{9}$$

INi and ICu are respectively the average currents in the film of nickel and copper, JNi and JCu the currents densities in the thin films, outhe electric conductivities of the films, Si the transverse sections of the films and Eitheconstant electric field parallel with the interface Ni/Cu, Rithe electric resistances of the films.

We compared the experimental resistivities of bilayer ( $\rho$ exp-Bi), calculated from the relation $\rho$ = R\*h\*C(s, d),to the calculated resistivities of bilayer ( $\rho$ calc-Bi)according to the relation (8), the results are reported on the Table-7. The results show that one can apply the relation (8), this enables us to deduce from it on the one hand that the electric lines of potential in films are flat in two films of bilayer considered and on the other hand that the resistivities of the interfaces in the bilayerare negligible.



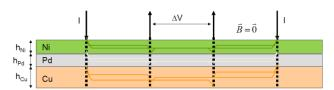


**Fig 3.** Modeling of electric transport in bilayer Ni/Cu/ thin film by two parallel circuits.

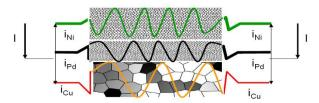
**Table7.** Comparison between the experimental resistivities of bilayer Ni/Cu (pexp-Bi) and the calculated resistivities(pcalc-Bi)according to the relation (8).

	(pexp-Bi)	(pcal-Bi)	Error (%)
	(μΩ.cm)	(μΩ.cm)	
Bilayer-1	10.84	11.87	9.5
Bilayer-2	8.26	8.32	0.72
Bilayer-3	8.92	8.99	0.78

## 4.2 Measurements of Resistivity on The Tri-LayerNi/Pd/Cu Thin Film Fig-4.







**Fig 4.**Modeling of electric transport in a tri-layer Ni/Pd/Cu films by three parallel electric circuits.

As in the case of the bilayerfilms, from the relation reported below:

$$I = I_{Pd} + I_{Ni} + I_{Cu}$$

$$\frac{1}{\rho_{Trilayered}} = \frac{h_{Pd}}{h_{Ni} + h_{Cu} + h_{Pd}} \frac{1}{\rho_{Pd}} + \frac{h_{Ni}}{h_{Ni} + h_{Cu} + h_{Pd}} \frac{1}{\rho_{Ni}} + \frac{h_{Cu}}{h_{Ni} + h_{Cu} + h_{Pd}} \frac{1}{\rho_{Cu}}$$
(10)

WhereIPd, INi and ICuare respectively the average currents in the palladium, nickel and copper thin films,  $\rho$ Pd,  $\rho$ Nt,  $\rho$ Cuthe intrinsic electrical resistivities of the palladium, nickel and copper thin filmshPd, hNi and hCuthe thickness of the palladium, nickel and copper thin films. We compared the resistivity of the experimental trilayer ( $\rho$ exp- Tri), calculated starting from the relation  $\rho$ = R\*h\*C (s, d),to the resistivity of the calculated tri-layer ( $\rho$ cal- Tri) according to the relation (11), the results are reported on the Table-8

**Table 8.** Comparison between the experimental resistivities of the tri-layerNi/Pd/Cu(ρexp- Tri) and the calculated resistivities (ρcal- Tri) according to the relation (11).

Materials	(pexp-Tri)	(pcal-Tri)	Error
	$(\mu\Omega.cm)$	$(\mu\Omega.cm)$	(%)
Tri-	11.65	11.82	1.46
layerNi/Pd/Cu film			

## **5** Conclusion

Finally we showed in this study that bilayer Ni/Cu films in a constant electric field can be to modeled by an electric circuit equivalent of two parallel drivers. Electric transport in the bilayer Ni/Cu and tri-layer Ni/Pd/Cu films studied is equivalent respectively to that of two electric resistances (RNi, RCu) or of three electric resistances (RPd, RNi, RCu) laid out in parallel.

### References

(11)

- [1] H. DaneshManesh: Assessment of surface bonding strenght in Al clad steel strip using electrical resistivity and peeling tests, Materials Science and Technology, 634-640 vol.-22, N°-6 (2006).
- [2] H. Van Vlack: 'Materials for engineering', 481–482, 570–572; 1982, Addison-Wesley.
- [3] M. Abbasi , A. Karimi Taheri, M.T. Salehi: Growth rate of intermetallic compounds in Al / Cu bimetal produced bycold roll welding process, Journal of Alloys and Compounds 319(2001) 233–241.
- [4] M.K. Loudjani, C. Sella: Int. J. Thin. Fil. Sci. Tec. 4, No. 2, 75-82 (2015).
- [5] F. M. Smits, Measurement of sheet resistivities with the four point probe, The Bell System technical journal, pp.711-717, (1958).